

#### **GOVERNMENT OF KARNATAKA**

## **DEPARTMENT OF HEALTH & FAMILY WELFARE**

#### COVID-19

### **MEDIA BULLETIN**

#### DATE: 18.02.2023

The first case of Corona Virus infection, which has caused a pandemic resulting in catastrophic health implications and human miseries throughout the globe, was detected in state on 08.03.2020. It was a case of international traveler returning to Bengaluru Urban.

A robust surveillance system with elaborate contingency plan is in place for limiting the spread of the disease.

In the fight against COVID-19 pandemic an effective intervention in the form of COVID vaccination has been implemented in Karnataka since January 16<sup>th</sup> 2021 as per Government of India operational guidelines.

The state is addressing the ongoing challenge of COVID 19 through the 5 pillars of Management i.e., "Test- Track- Treat- Vaccinate and Adherence to COVID Appropriate Behaviour".

1	Today's Discharges	14
2	Total Discharges	4032901
3	Today's Tests Conducted	5089
4	Total Tests Conducted	70109067
5	New Cases Reported Today (17.02.2023, 00:00 to 23:59)	34
6	Total Active Cases	172
7	Today's Deaths Reported	0
8	Total Covid Deaths	40268
9	Total Positive Cases	4073383
10	Positivity Rate for the day (17.02.2023, 00:00 to 23:59)	0.66%
11	Weekly Total Positivity Rate <sup>#</sup>	0.68%
12	Case Fatality Rate (CFR) for the day (17.02.2023, 00:00 to 23:59)	0.00%
13	Weekly Case Fatality Rate <sup>#</sup>	0.37%

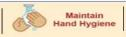
# From 12-02-2023 to 18-02-2023

		CUMULATIVE						
SI. No	Intl Airport		Result Recived			Positive since 2020		
1	Bengaluru	34	5847	118	105	0	06	3617
2	Managaluru	632	15	0	0	632	0	678

	Particulars	Cumulative
Α	Total Passengers screened at Air ports	2417183
В	Total Passengers tested at Airports	74275

Date: 18-02-2023







Source: CoWIN Portal district wise report							
	Day 763 (till 3:30 PM)	Cumulative (16.01.2021 to 18.02.2023)					
Achievement of HCW 1st dose	0	766653					
Achievement of HCW 2nd dose	0	767122					
Achievement of HCW Precaution Dose	1	545176					
Achievement of FLW 1st dose	0	946409					
Achievement of FLW 2nd dose	0	949615					
Achievement of FLW Precaution Dose	0	610660					
Achievement of 12-14 years 1st dose	8	2325116					
Achievement of 12-14 years 2nd dose	15	2150606					
Achievement of 15-17 years 1st dose	2	2816382					
Achievement of 15-17 years 2nd dose	1	2719783					
Achievement of 18-44 years 1st dose	9	29396309					
Achievement of 18-44 years 2nd dose	29	29575806					
Achievement of 44-59yrs 1st dose	0	11601219					
Achievement of 44-59yrs 2nd dose	0	11776585					
Achievement of above 60 years 1st dose	1	7321549					
Achievement of above 60 years 2nd dose	1	7450835					
Achievement of 18+ years Precaution Dose	195	6712096					
Achievement of 60+ years Precaution Dose	1	3711194					
Achievement of > 45 years 1st dose	1	18922768					
Achievement of > 45 years 2nd dose	1	19227420					
Total 1st dose administered	20	55173637					
Total 2nd dose administered	46	55390352					
Total Precaution Doses administered	197	11579126					
Total Achievement	263	122143115					
Severe AEFIs	0	2					
Serious AEFIs	0	23					

# **LABORATORY DATA**


Test done details -17-02-2023							
Date	Rapid Antigen Detection Test						
Today	1848	3241	5089				
Cumulative Total (For 2023 till today)	129168	249351	378519				
Cumulative Total (For 2022)	3165442	9977684	13143126				
Cumulative Total (For year 2021)	6954678	35436679	42391357				
Cumulative Total (for year 2020)	3726803	10469262	14196065				
Cumulative Total (Tilldate)	13976091	56132976	70109067				
(Tilldate)							

	Genome Sequencing COVID -19 Variants identified till date.								
SI.	VoC/VoI	March 2021- Dec-2021		Jan-2022- Dec-2022		Jan-23		Grand Total	
No.		VOC reported	% contribution	VOC reported	% contributio	VOC reported	% contribution	VOC reported	% contribution
1	Alpha	156	3.50%	-	-	-		156	0.80%
2	Beta	8	0.20%	-	-	-		8	0.04%
3	Delta & its Sublineages	4027	90.70%	599	4.02%			4626	23.76%
4	Others (ETA/kappa/ pango)	184	4.10%	961	6.45%	77	53.47%	1222	6.27%
5	Omicron of Which	66	1.50%	13319	89.50%	67	46.52%	13452	69.11%
5a	BA 1.1.529	62	93.90.%	1809	13.58%	2	2.98%	1873	13.92%
5b	BA1	4	6.10%	132	0.99%			136	1.01%
5c	BA2	-		9804	74.53%	5	7.46%	9909	73.66%
5d	BA3	-	-	19	0.14%			19	0.14%
5e	BA4	-	-	102	0.76%	0		102	0.75%
5F	BA5	-	-	1132	8.49%			1132	8.41%
	(i) XBB			221	1.65%	60	89.55%	221	1.61%
	Total	4441		14879		144		19464	

<sup>\*</sup>Data received from SSU.









## **Programmatic Updates**

## Mental Health Counselling Data (held on 17.02.2023)

No of patients counselled	Cumulative No of patients counselled		
07	2807963		

1	Karnataka has operationalised State Control Room & District Control Room for real time monitoring, address
	COWIN portal issues, AEFI queries and media scanning.
02	"Corona Watch" Mobile AP-P- can be downloaded from <a href="https://covid19.karnataka.gov.">https://covid19.karnataka.gov.</a> in In this app you can see
	the spots visited by Positive Patients up to 14 days Prior to testing Positive. Also, it shows the nearest First
	Respondent Hospitals and Helpline numbers.
03	During the COVID-19 lockdown period, for assisting public on fever, cold, cough & respiratory Problems
	a unique helpline Number 14410 called "Apthamitra" has been started by Government of Karnataka. 210 lines
	have been reserved for receiving calls of COVID-19.
04	To know the Result of the Covid test using SRF ID, please followthe link-
	https://www.covidwar.karnataka.gov.in/service1

Appeal to Public: Any individual who has been in personal contact with COVID-19 infected person must remain in Home Isolation irrespective of having any symptoms or not. Also, should self-notify if symptomatic to nearest Government Hospital or free call "Aptamitra" Helpline 14410. Follow COVID appropriate behavior such as maintain personal hygiene, wear mask covering both nose and mouth, use tissue paper/handkerchief while coughing or sneezing, frequently wash hands with soap and water or use hand sanitizer, maintain social distance and avoid attending mass social gatherings etc.,

All the Guidelines and Advisories are available at State Health and Family Welfare Department Website:

https://karunadu.karnataka.gov.in/hfw/kannada/Pages/covid-19.aspx

Govt. of Karnataka Official COVID-19 Information Website:

http://covid19.karnataka.gov.in

Date: 18-02-2023

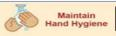
## **COVID-19 Vaccination Program Information:**

#### District wise COVID-19 vaccination coverage Cumulative till 18.02.2023, 3:30 PM (Source: District wise coverage in CoWIN Portal) Achievement of 12-14 Achievement of 15-17 District Achievement Health Care Worker Achievement Front Line Worker Achievement of 45+ years **Total Achievement** of 60+ years of 18+ years 1st Dose 2nd Dose RRMP 382052 373679 Belagavi Mysore Bellary Tumkur Kalaburgi Vijayapura Dakshina Kannada Dharwad Hassan Bagalkot Mandya Raichur Bangalore Urban Chitradurga Shimoga Bidar Davanagere Kolar Haveri Koppa Uttar Kannada Udupi Chikkaballapur Yaddir Bangalore Rural Ramanagara Chikamagalu Gadag Chamarajanaga Kodagu 2325116 2150606

Date: 18-02-2023







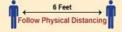



Get

	Districtwise Abstract of COVID-19								
SI. No	District Name	Today's Positives	Total Positives	Today's Discharges	Total Discharges	Total Active Cases	Today's Reported Covid Deaths	Total Covid Deaths	Death due to Non-Covid reasons
1	Bagalakote	0	41209	0	40840	0	0	369	0
2	Ballari	2	117401	0	115608	4	0	1787	2
3	Belagavi	0	101831	0	100823	0	0	1006	2
4	Bengaluru Rural	0	80388	0	79474	2	0	912	0
5	Bengaluru urban	16	1877796	8	1860692	113	0	16990	1
6	Bidar	0	30057	0	29633	0	0	420	4
7	Chamarajanagara	0	44381	0	43842	0	0	528	11
8	Chikkaballapura	0	56189	0	55717	9	0	462	1
9	Chikkamagaluru	0	58084	0	57677	0	0	407	0
10	Chitradurga	0	46606	0	46359	5	0	242	0
11	Dakshina Kannada	0	137198	0	135334	2	0	1852	10
12	Davanagere	0	58183	0	57555	0	0	628	0
13	Dharwada	0	86398	0	84980	2	0	1409	7
14	Gadag	0	30698	0	30359	0	0	339	0
15	Hassana	3	145843	1	144528	4	0	1309	2
16	Haveri	0	27229	0	26554	0	0	675	0
17	Kalaburagi	0	77653	0	76762	0	0	891	0
18	Kodagu	1	50877	1	50521	1	0	354	1
19	Kolara	1	64239	1	63566	6	0	667	0
20	Koppala	0	41591	0	41046	0	0	545	0
21	Mandya	0	102463	0	101749	2	0	712	0
22	Mysuru	7	234024	2	231439	12	0	2573	0
23	Raichuru	0	46333	0	45964	0	0	369	0
24	Ramanagara	0	31328	0	30979	0	0	349	0
25	Shivamogga	3	84698	0	83543	9	0	1145	1
26	Tumakuru	0	160878	0	159655	0	0	1223	0
27	Udupi	0	96458	0	95908	0	0	550	0
28	Uttara Kannada	1	72056	1	71236	1	0	819	0
29	Vijayapura	0	41233	0	40711	0	0	522	0
30	Yadagiri	0	30025	0	29814	0	0	211	0
31	Others*	0	36	0	33	0	0	3	0
	Total	34	4073383	14	4032901	172	0	40268	42











# Annexure – I

	Today's Discharges						
Sl.No	District Name	Total	Patient Number*				
1	Bagalakote		0				
2	Ballari	0	0				
3	Belagavi	0	0				
4	Bengaluru Rural	0	0				
5	Bengaluru Urban	8	4129627 4129628 4129630 4129613 4129615 4129616 4129621 4129623				
6	Bidar	0	0				
7	Chamarajanagara	0	0				
8	Chikkaballapura	0	0				
9	Chikkamagaluru	0	0				
10	Chitradurga	0	0				
11	DakshinaKannada	0	0				
12	Davanagere	0	0				
13	Dharwada	0	0				
14	Gadag	0	0				
15	Hassana	1	4129622				
16	Haveri	0	0				
17	Kalaburagi	0	0				
18	Kodagu	1	4129592				
19	Kolara	1	4129634				
20	Koppala	0	0				
21	Mandya	0	0				
22	Mysuru	2	4129625 4129626				
23	Raichuru	0	0				
24	Ramanagara	0	0				
25	Shivamogga	0	0				
26	Tumakuru	0	0				
27	Udupi	0	0				
28	Uttara Kannada	1	4129700				
29	Vijayapura	0	0				
30	Yadagiri	0	0				
	Total	14					

<sup>\*</sup> Patient numbers are State P Code

## Annexure - 2

Date: 18-02-2023

No COVID-19 Death reported today.



Page **6** of **6**